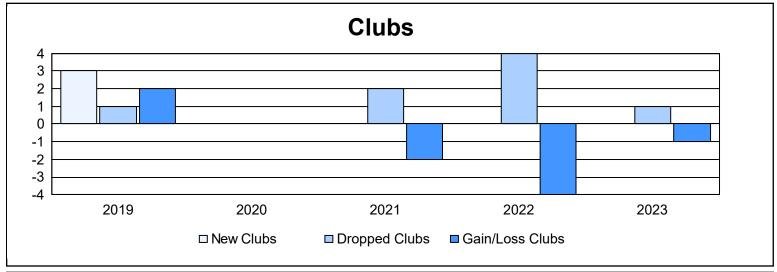
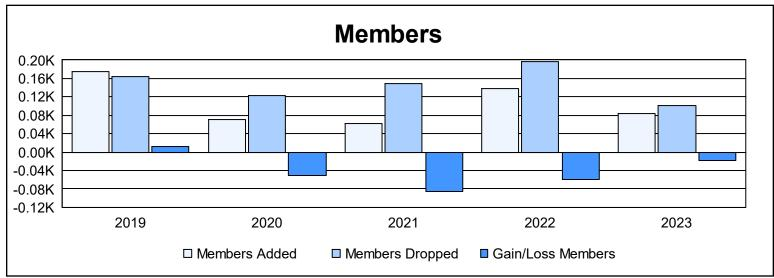
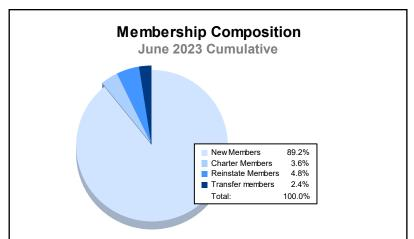
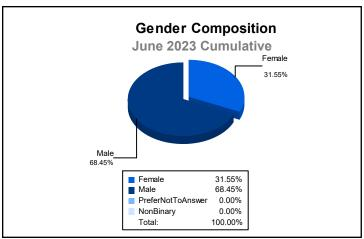
District 14 T As of June 2023 Cumulative

Year	New Clubs	Dropped Clubs	Gain/ Loss Clubs	New Members	Charter Members	Reinstate Members	Transfer Members	Total Member Added	Total Members Dropped	Gain/ Loss Members
2018-2019	3	1	2	98	69	6	1	174	163	11
2019-2020	0	0	0	57	6	4	4	71	122	-51
2020-2021	0	2	-2	53	3	6	1	63	148	-85
2021-2022	0	4	-4	124	4	5	5	138	197	-59
2022-2023	0	1	-1	74	3	4	2	83	102	-19
Average	1	2	-1	81	17	5	3	106	146	-41









MBR0065 Page 2 of 2 3/6/2024 2:30:42PM